PRINCETON POLICE DEPARTMENT CHIEF'S MONTHLY REPORT



SEPTEMBER 2016

TABLE OF CONTENTS

SAFE NEIGHBORHOOD BUREAU	1
JUVENILE BUREAU	3
ARRESTS	4
UCR TOTAL	7
POLICE SERVICE CALLS	9
OFFENSES	11
NON-CRIMINAL	13
SUMMONSES	16
PARKING VIOLATIONS	18
ORDINANCE VIOLATIONS	20
OVERTIME	22
OFFICER AVAILABILITY	25
GENDER/ETHNICITY REPORT	26
K-9 ACTIVITY REPORT	27
MOTOR VEHICLE ACCIDENT STATISTICS	30
USE OF FORCE	31

Safe Neighborhood Bureau Monthly Report September 2016

• September 2nd

 SNB met with Human Services Department regarding community outreach planning.

• September 8th

• Attended a Princeton Alcohol and Drug Alliance meeting.

• September 9th

• Attended SeminaryFest at Princeton Theological Seminary.

• September 12th

• Attended and participated in the Lewis School 9/11 Ceremony.

• September 15th

- Attended Welcoming Week Kick Off at Hinds Plaza.
- Attended the Human Services Hispanic Community meeting.

September 21st

- Attended the Cornerstone Kitchen dinner at the United Methodist Church. SNB officers helped serve free dinner to community members.
- Gave a presentation to the Jewish Center regarding safety and security for the upcoming Jewish holidays.

• September 23rd

 Attended the National Organization of Black Law Enforcement Executives New Jersey Law Enforcement Career Fair at Brookdale Community College.

• September 26th

• Observed an evacuation drill at the Princeton Charter School.

• September 27th

• Attended a Princeton Youth Advisory Committee meeting.

• September 29st

- Attended the Committed and Faithful Princetonians meeting.
- During the month of September, the Safe Neighborhood Bureau conducted our annual School Security Huddle with many of the Princeton public and private schools. Issues that were discussed were hazard preparation and mitigation, as well as different presentations and programs that are currently offered by the Safe Neighborhood Bureau. We met with the following schools:
 - September 6th Princeton Learning Cooperative
 - o September 12th Community Park Elementary School
 - o September 13th Riverside Elementary School
 - o September 16th Johnson Park Elementary School
 - o September 20th Princeton Day School
 - o September 22nd The Hun School
 - o September 26th The Princeton Charter School
 - o September 27th Princeton High School Guidance Department
 - \circ September 28^{th} Princeton High School
 - o September 28th St. Paul's School
- ❖ During the month of September, the Safe Neighborhood Bureau:
 - Installed five child safety car seats
 - Generated nine cases for foot patrol
 - Performed 42 vacant house checks
 - o Installed one lock as part of the Operation Blue Angel Program



Princeton Police Department

1 Valley Road, Princeton, NJ 08540

Phone: (609)921-2100 / Fax: (609)924-8197

Juvenile Report-September 2016

Juveniles Petitioned to Family Court

After purposely riding his bicycle recklessly on the sidewalk through pedestrians, yelling profanities, using vulgar language in the presence of numerous citizens on Nassau Street and refusing to comply with direction from police officers to dismount and turn off music he was playing at a disruptive level, a fourteen year old boy was charged with a bicycle Ordinance, Disorderly Conduct, Obstructing the Administration of Justice and Resisting Arrest.

A fourteen year old boy was charged with Receiving Stolen Property after he was found in possession of a stolen bicycle.

A fourteen year old boy was charged with Disorderly Conduct after a police officer observed him purposely throw a cup of water on two female pedestrians on Nassau Street.

A fourteen year old was charged with Harassment after he repeatedly called female pedestrians derogatory and vulgar names as they walked through Hinds Plaza.

A fourteen year old was charged with Criminal Mischief, Disorderly Conduct and Harassment after he repeatedly and intentionally damaged decorative flowers on Nassau Street and used vulgar language towards a store owner in the presence of shoppers and children.

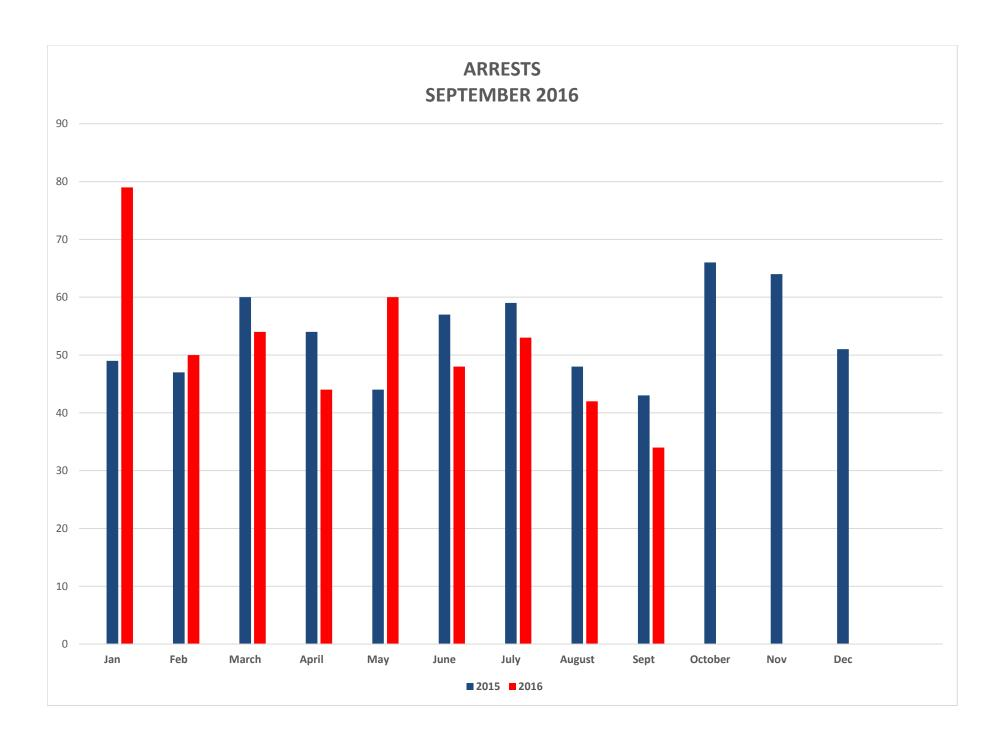
A fifteen year old was charged with Harassment after he repeatedly called female pedestrians derogatory and vulgar names as they walked through Hinds Plaza. He additionally was charged with Aggravated Assault on a Police Officer, Resisting Arrest and Obstructing the Administration of Law after he got into a physical altercation with a police officer who had been called to the scene to investigate.

Curbside Warning

A Curbside Warning was given after two twelve year old boys got into a physical fight in public.

Family Crisis

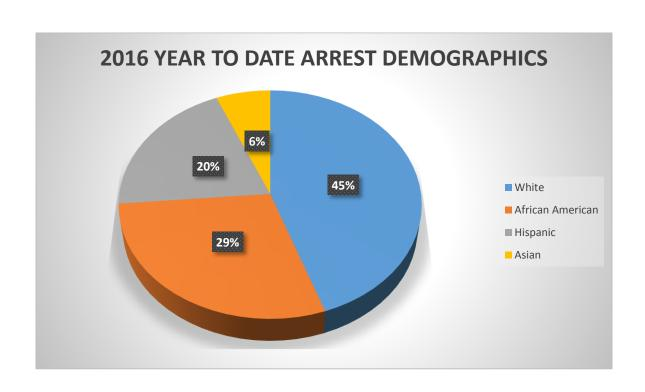
Patrols responded to a verbal argument between a fourteen year old female and her mother. Referrals were offered for counseling.

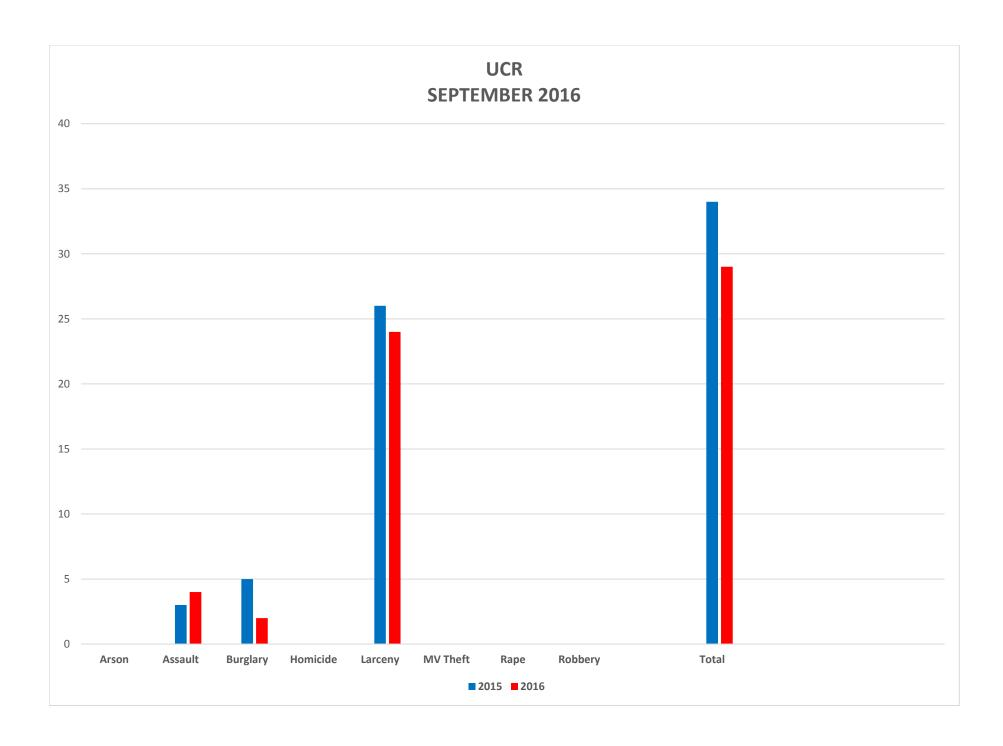


TOTAL ARRESTS

2016	Jan	Feb	March	April	May	June	July	Aug	Sept	Oct	Nov	Dec	YTD 2016
Arrests	79	50	54	44	60	48	53	42	34				474

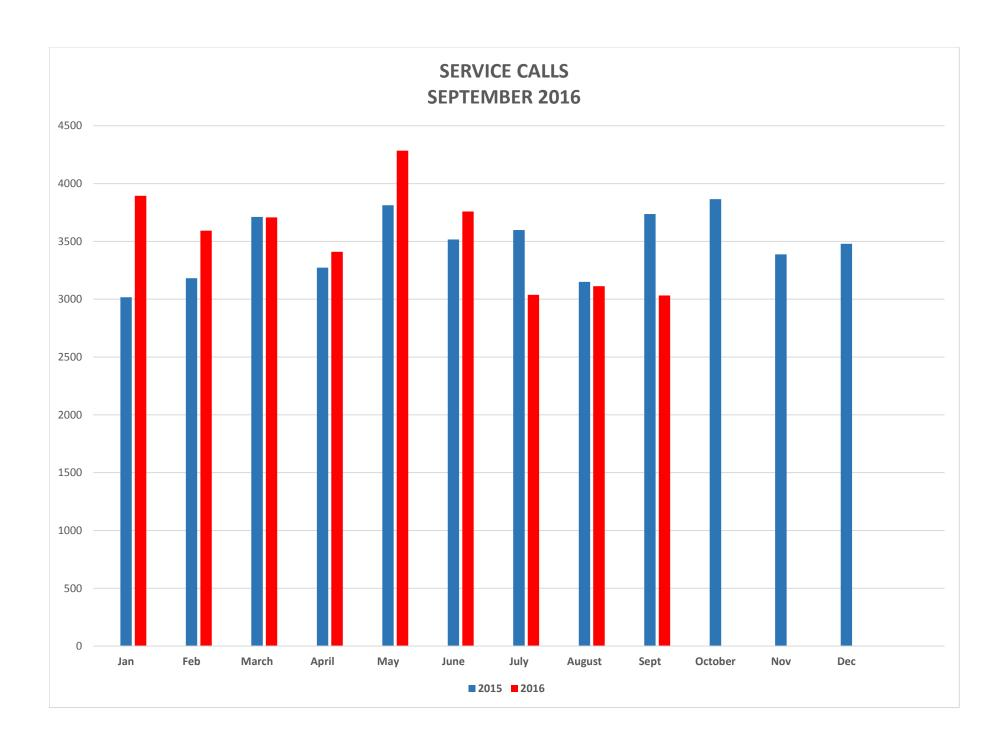
2015	Jan	Feb	March	April	May	June	July	Aug	Sept	Oct	Nov	Dec	YTD 2015
Arrests	49	47	60	54	44	57	59	48	43	66	64	51	642





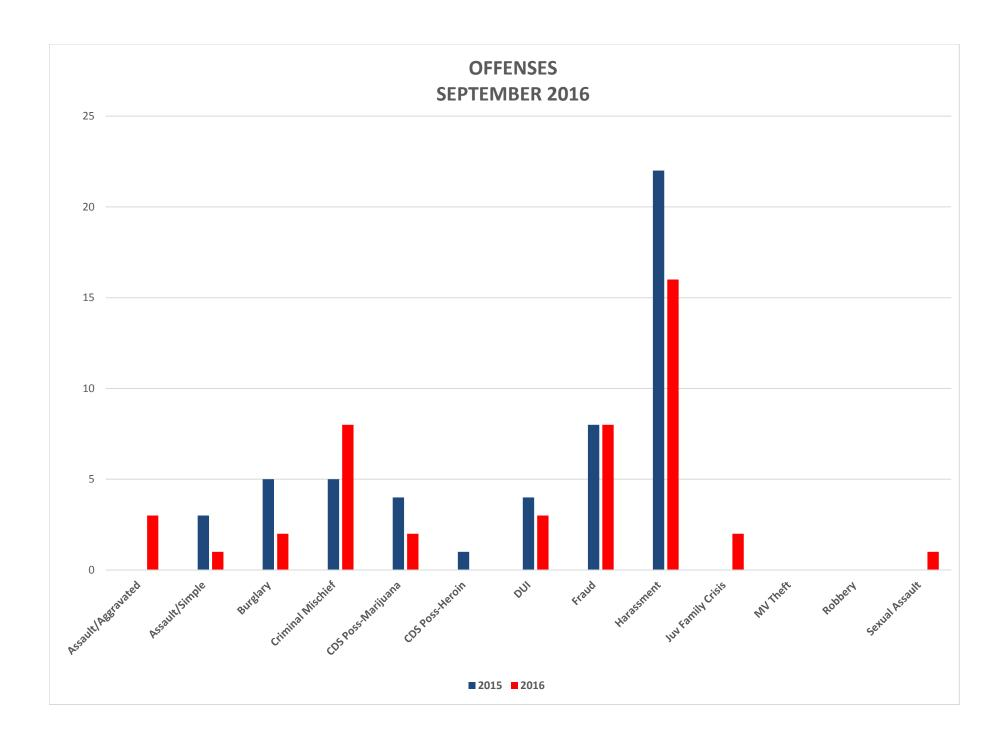
SEPTEMBER UCR

UCR TYPE	SEPTEMBER 2015	SEPTEMBER 2016	YTD 2016
Arson	0	0	0
Assault	3	4	38
Burglary	5	2	25
Homicide	0	0	0
Larceny	26	24	145
Motor Vehicle Theft	0	0	5
Rape	0	0	2
Robbery	0	0	0
TOTAL	34	29	214



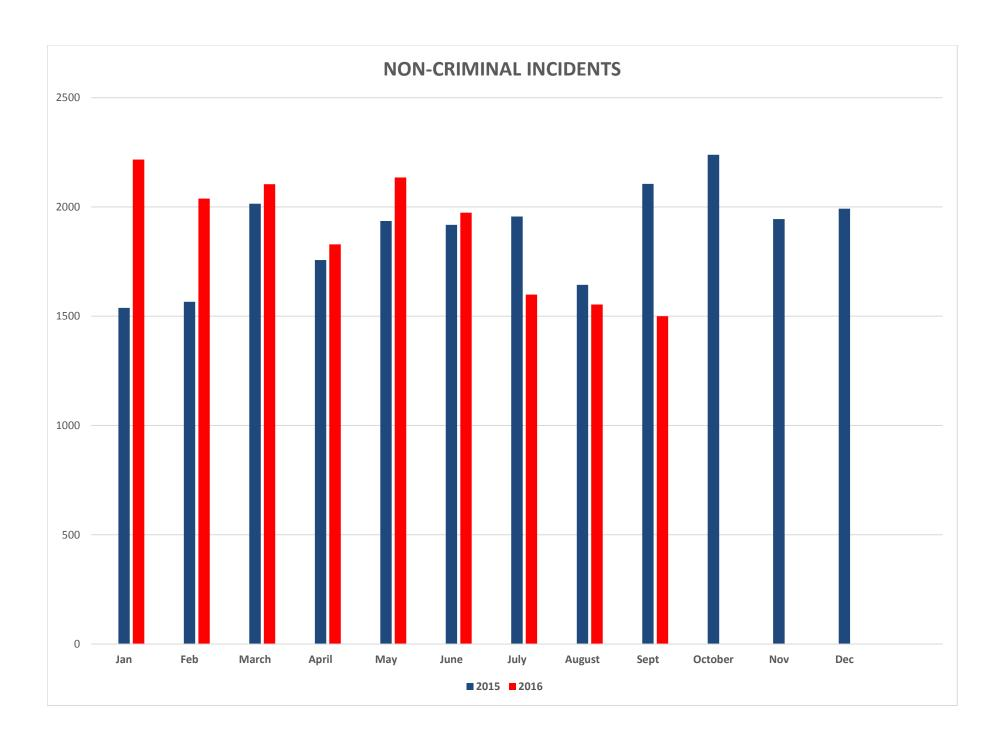
SERVICE CALLS

Service Calls	Jan	Feb	March	April	May	June	July	Aug	Sept	Oct	Nov	Dec	YTD
2016	3,894	3,593	3,708	3,410	4,284	3,759	3,038	3,113	3,032				31,831
2015	2.017	2 101	2 711	2 272	2 012	2 517	2 500	2 150	2 726	2 965	2 200	2 479	41.726
2013	3,017	3,181	3,711	3,273	3,812	3,517	3,598	3,150	3,736	3,865	3,388	3,478	41,726



SEPTEMBER OFFENSES

OFFENSE TYPE	SEPTEMBER 2015	SEPTEMBER 2016	YTD 2016
Assault/Aggravated	0	3	9
Assault/Simple	3	1	29
Burglary	5	2	25
Criminal Mischief	5	8	55
CDS Possession – Marijuana	4	2	45
CDS Possession – Heroin	1	0	5
DUI	4	3	38
Fraud	8	8	40
Harassment	22	16	82
Juvenile Family Crisis	0	2	9
Motor Vehicle Theft	0	0	5
Robbery	0	0	0
Sexual Assault	0	1	7
Shoplifting	3	3	15
Soliciting W/Out Permit	1	0	25
Theft	26	25	146
Theft by Deception	1	0	2
Threat/Improper Influence	0	0	3
Warrant Arrest	25	7	128
TOTAL	108	81	668

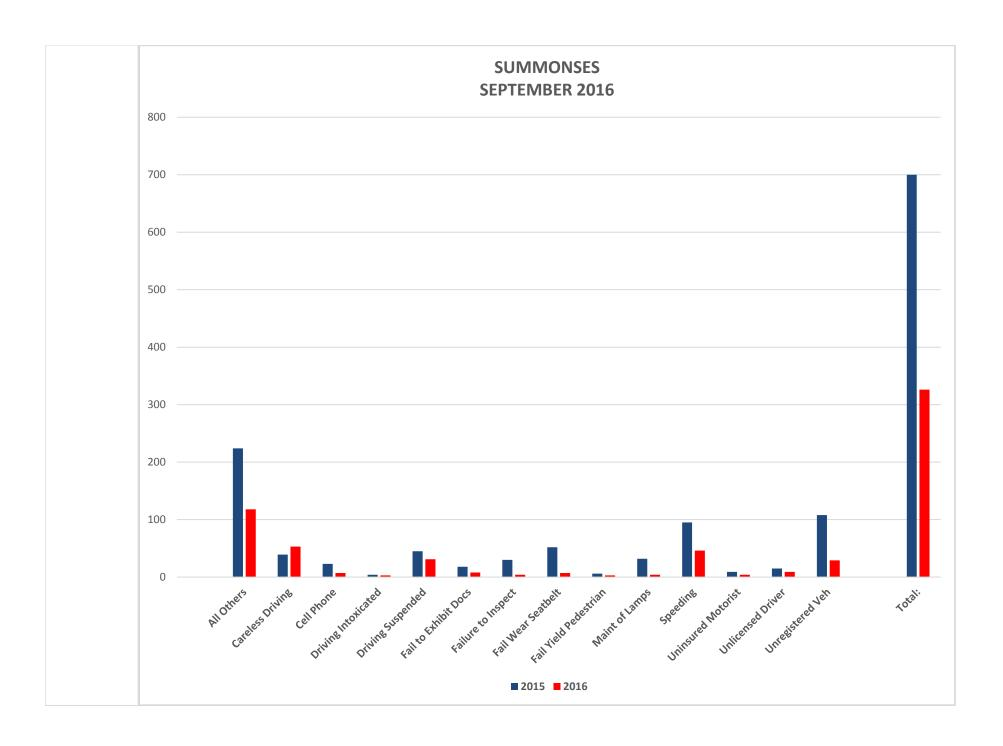


SEPTEMBER NON-CRIMINAL INCIDENTS

NON-CRIMINAL INCIDENTS	SEPTEMBER 2015	SEPTEMBER 2016	YTD 2016
Alarms Auto	0	2	13
Alarms Burglary	0	0	1
Alarms Commercial Burglary	32	36	344
Alarms Commercial Fire	17	28	238
Alarms Fire	4	1	12
Alarms Maintenance	0	0	0
Alarms Medical	1	4	31
Alarms Other	9	6	53
Alarms Panic	6	8	66
Alarms Residential Burglary	58	74	641
Alarms Residential Fire	18	12	136
Animal Complaints	37	47	326
Building Check	0	4	41
Business Disputes	5	2	20
Disabled Vehicle	18	25	259
Emotionally Disturbed Person	7	0	36
Escorts Traffic	0	2	3
Fingerprints	12	3	61
Fire (Other) Odor of Smoke	11	5	50
Fire Commercial	0	2	4
Fire Dwelling	3	1	8
Fire False	0	0	0
Fire Vehicle	0	1	6
Firearms Background	2	3	48
Foot Patrol	57	52	656
Found Bicycles	7	4	24
Found Property	9	14	136
Gas Leaks/Explosion	3	5	34
Intoxicated Person	1	2	27
Landlord/Tenant	0	0	6
Littering	1	0	4
Lockout/MV	10	13	119
Lockout/Residence	1	2	17
Lost Property	10	3	46
Medical Call	183	188	1,564
Missing Person	4	4	39
Motor Vehicle Complaint	11	21	133
Motor Vehicle Incident	4	4	52

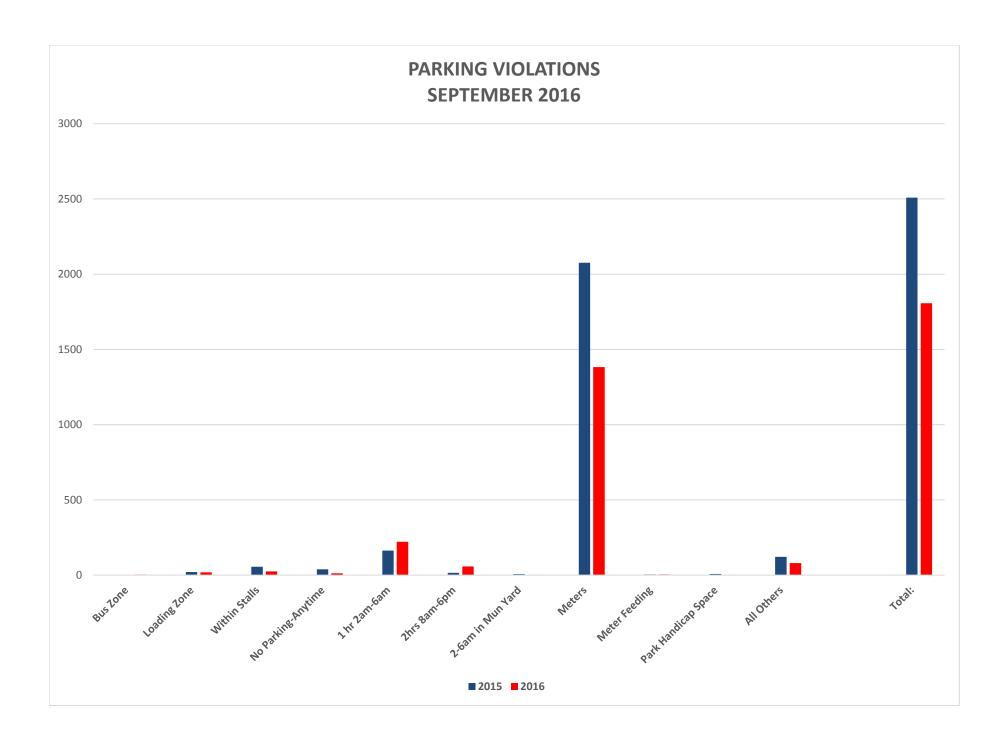
SEPTEMBER NON-CRIMINAL INCIDENTS

~			
NON-CRIMINAL INCIDENTS	SEPTEMBER 2015	SEPTEMBER 2016	YTD 2016
Motor Vehicle Stop	1,051	428	7,448
MVA	0	0	0
MVA Involving Injury	8	14	82
MVA No Injury	61	86	693
MVA No Report	4	1	29
MVA With Bicycle	3	1	10
MVA With Deer	2	3	16
MVA With Pedestrian	0	0	13
Noise Complaint	25	13	150
Notifications	10	12	120
Parking Complaints	72	46	471
Prisoner Transport	2	0	2
School Crossing	86	81	560
School Detail	101	58	470
Service of Subpoena	0	1	1
Suspicious Incidents	29	39	298
Suspicious Package	0	0	0
Suspicious Person	23	21	164
Suspicious Vehicle	32	23	277
Traffic Hazard	9	7	80
Tree Down	3	13	108
Unattended Death	0	1	3
Unwanted Person	8	4	61
Urinating in Public	0	0	2
Vacant House Check	13	42	374
Welfare Check	15	23	186
Wire/Pole Down	8	5	78
Non-Criminal – TOTAL	2,106	1,500	16,950



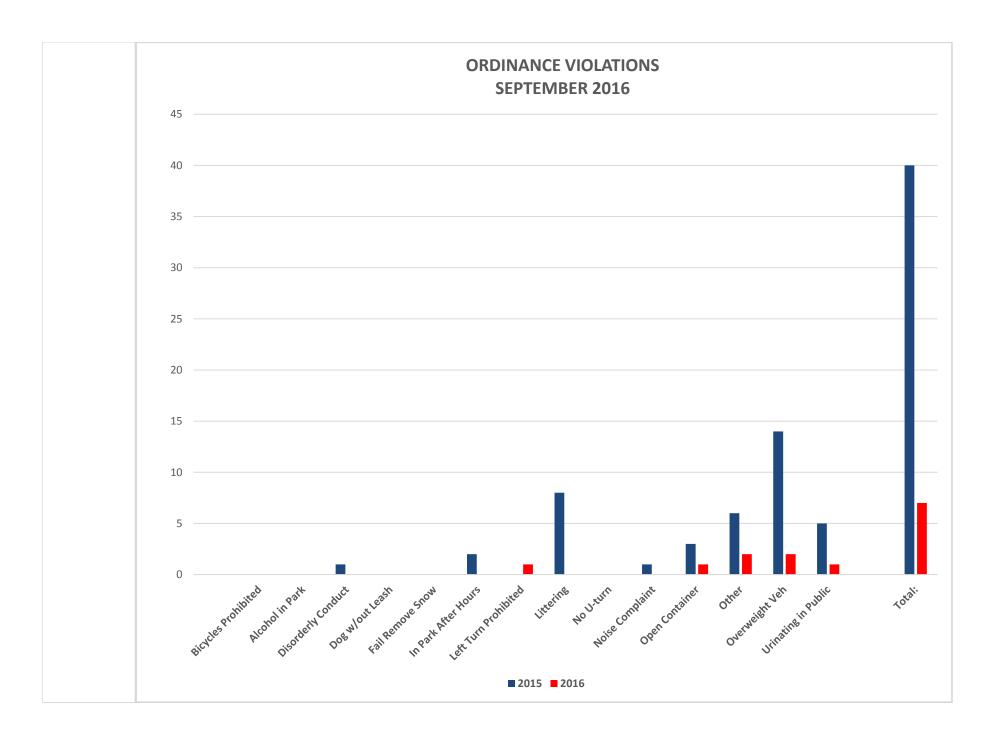
SEPTEMBER SUMMONSES

SUMMONS TYPE	SEPTEMBER 2015	SEPTEMBER 2016	YTD 2016
All Other	224	118	1,576
Careless Driving	39	53	386
Cell Phone	23	7	108
Driving While Intoxicated	4	3	38
Driving While Suspended	45	31	282
Failure to Exhibit Documents	18	8	135
Failure to Inspect	30	4	315
Failure to Wear Seatbelt	52	7	159
Failure to Yield to Pedestrian in Crosswalk	6	3	64
Maintenance of Lamps	32	4	185
Speeding	95	46	682
Uninsured Motorist	9	4	75
Unlicensed Driver	15	9	134
Unregistered Vehicle	108	29	589
Total Summonses	700	326	4,728



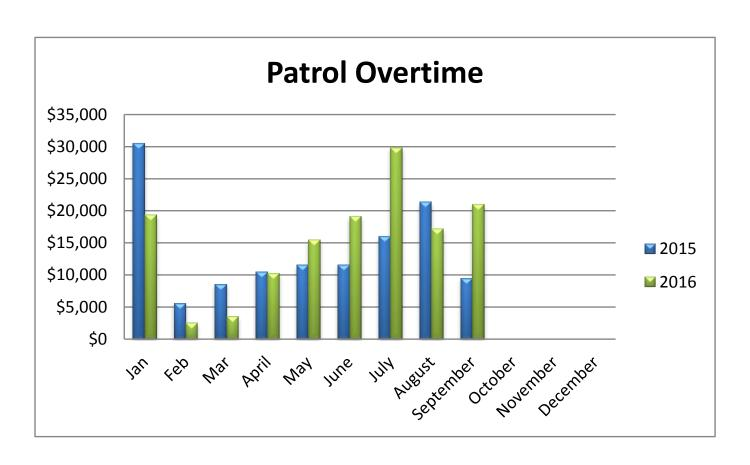
SEPTEMBER PARKING VIOLATIONS

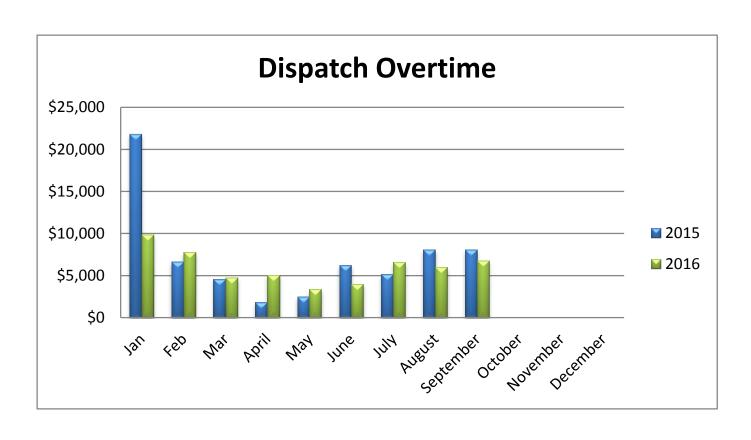
PARKING ORDINANCE	SEPTEMBER 2015	SEPTEMBER 2016	YTD 2016
Bus Zone	0	3	20
Loading Zone	20	18	148
Parking Within Designated Parking Stalls	56	25	310
No Parking Zones/Anytime	39	12	306
Park Between 2AM & 6AM 1hr Limit	163	221	1,739
Parking Limit 2 hrs Between 8AM & 6PM	15	58	665
Park Between 2AM & 6AM in Municipal Yard	7	1	5
Meters	2,076	1,383	15,965
Meter Feeding	4	5	5
Parking in Handicap Space	8	1	32
All Others	121	80	879
Total - Parking Violations	2,509	1,807	20,074

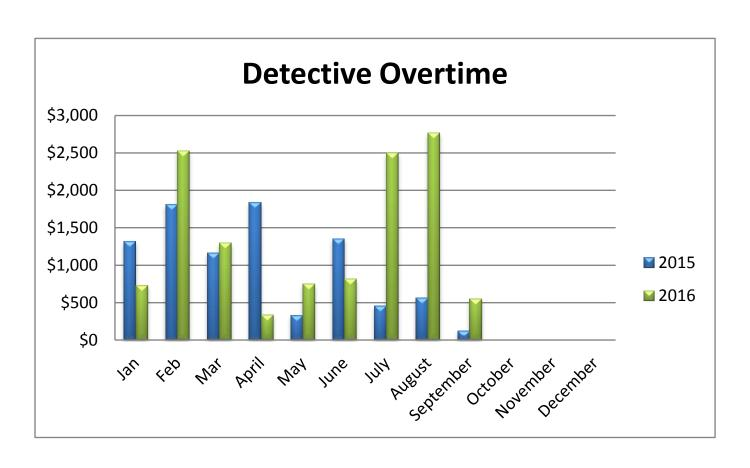


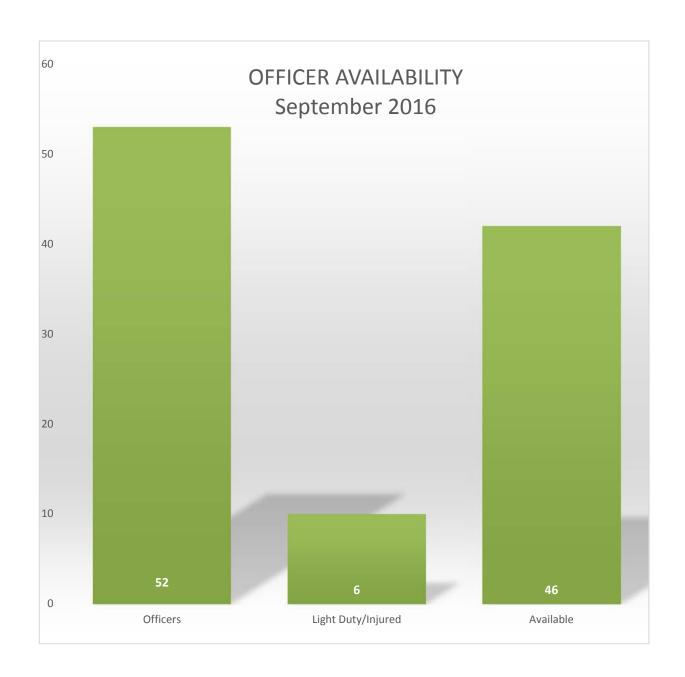
SEPTEMBER ORDINANCE VIOLATIONS

ORDINANCE VIOLATION	SEPTEMBER 2015	SEPTEMBER 2016	YTD 2016
Bicycles/Skateboards Prohibited	0	0	0
Consumption Alcohol in Park	0	0	0
Disorderly Conduct	1	0	0
Dog Without a Leash	0	0	0
Failure to Remove Snow	0	0	18
In Park After Hours	2	0	2
Left Turn Prohibited	0	1	2
Littering	8	0	9
No U-Turn	0	0	0
Noise Complaint	1	0	2
Open Container	3	1	7
Other	6	2	18
Overweight Vehicle	14	2	43
Urinating in Public	5	1	21
Total - Ordinance Violations	40	7	122





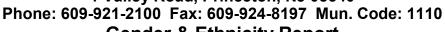






Princeton Police Department

1 Valley Road, Princeton, NJ 08540

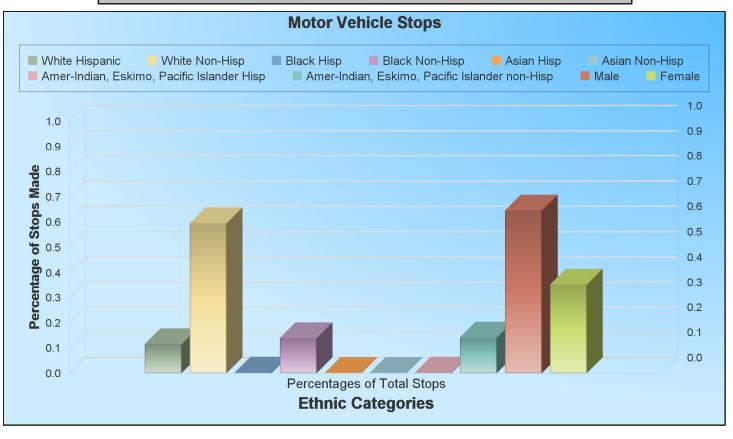




Total MV Stops: 8,318



Race Code	Total #	Percentage
White Hisp.	959	11.53%
White Non Hisp.	4,948	59.49%
Black Hisp.	26	0.31%
Black Non-Hisp.	1,159	13.93%
Native Amer/Eskimo Hisp.	14	0.17%
Native Amer/Eskimo Non-Hisp	10	0.12%
Asian Hisp.	20	0.24%
	4 404	14 200/
Asian Non-Hisp.	1,181	14.20%
Mole	5,371	64.57%
Male	5,3/1	04.57%
Female	2,936	35.30%
remale	2,330	33.30 70



- ❖ On Wednesday, September 7, 2016, Sgt. Solovay and K-9 Harris responded to the 700 block of State Rd. in order to conduct a building search of an unsecured building. Due to the building layout and condition, officers were not able to clear sections of the building, however the police K-9 provided the ability to do so. The building was searched and no trespassers were located.
- ❖ On Monday, September 12, 2016, Sgt. Solovay and K-9 Harris attended a 9/11 ceremony at the Lewis School in Princeton.
- ❖ On Tuesday, September 13, 2016, Sgt. Solovay and K-9 Harris attended Inservice training for the New Jersey Detect and Render Safe Task Force at the State of New Jersey Vehicle Distribution Center, located in Trenton NJ. The training was hosted and operated by the New Jersey State Police K-9 Training Unit.
- ❖ On Wednesday, September 14, 2016, Sgt. Solovay and K-9 Harris responded to Ewing High School, located in Ewing NJ, on a reported bomb threat. Numerous K-9 explosive detection teams responded to the school, including- Ewing Police, Princeton Police, Mercer County Sheriffs, Camden County Sheriffs, Bordentown Police, and NJ Transit Police. The K-9 teams cleared the entire school and found nothing suspicious. Students and faculty were then permitted to return to the school.
- ❖ On Wednesday, September 14, 2016, Sgt. Solovay and K-9 Harris assisted the Mercer County Sheriff's Department with providing a K-9 demonstration for the recruits of the Mercer County Police Academy. The demonstration consisted of obedience, tracking, area searching, building searching, criminal apprehension, handler protection, release work, and explosive detection.
- ❖ On Friday, September 16, 2016, Sgt. Solovay and K-9 Harris conducted an explosives sweep for the President of Peru, Pedro Pablo Kuczynski, at the request of the United States Secret Service. President Kuczynski had hotel

- accommodations in the Princeton area. Sgt. Solovay and K-9 Harris were assisted by another K-9 explosive detection team from the Department of Defense and conducted an explosives sweep of parts of the building.
- ❖ On Saturday, September 17, 2016, Sgt. Solovay and K-9 Harris conducted an explosives sweep of a motorcade at the request of the United States Secret Service.
- ❖ On Sunday, September 18, 2016, Sgt. Solovay and K-9 Harris conducted an explosives sweep in the area of Palmer Square for the JazzFeast event.
- ❖ On Sunday, September 18, 2016, Sgt. Solovay and K-9 Harris conducted an explosives sweep of a motorcade at the request of the United State Secret Service.
- ❖ On Sunday, September 18, 2016, Sgt. Solovay and K-9 Harris responded to the area of John Witherspoon Middle School on a report of an unattended bag. K-9 Harris conducted a sniff of the bag and showed no alert. The bag was subsequently opened and deemed safe. The bag was later discarded.
- ❖ On Wednesday, September 21, 2016, Sgt. Solovay and K-9 Harris responded to the area of Pretty Brook Rd. on a report of criminal mischief. The alleged actor fled the area prior to police arrival. K-9 Harris was deployed for an attempted track of the involved individual. K-9 Harris tracked the actor for approximately ½ mile through a heavy brush and wooded area. After passing through several residential properties, K-9 Harris came to a stop and the actor was located at that location. The involved actor was later taken into custody.
- ❖ On Friday, September 30, 2016, Sgt. Solovay and K-9 Harris responded to the Princeton Train Station on a report of an unattended bag. K-9 Harris conducted a sniff of the bag and showed no alert. The bag was subsequently opened and deemed safe. The bag was turned over to officers from Princeton University Public Safety as found property.

2016 MOTOR VEHICLE ACCIDENT STATISTICS

VEHICLES INVOLVED ROAD CONDITIONS Number: 1,366 Dry: 623 Wet: 90 Snow: 7 5 **INJURIES INVOLVED** Ice: Other: 4 140 Number: Total: 729 **ACCIDENTS WITH INJURIES ACCIDENTS INVOLVING DEER** Number: 105 Investigated by PD: 13 Not Investigated: 0 Total: 13 PROPERTY DAMAGE ACCIDENTS Number: 80 **SUMMONS ISSUED** Number: 622 DRIVERS INVOLVED Unknown: 61 **ACCIDENTS INVOLVING** Male: 699 **PEDESTRIANS** Female: 606 Total: 1,366 Injury: 8 Non-Injury: 2 Fatal: 0 DAYLIGHT/DARKNESS Other: 0 Daylight: 611 Darkness: 118 **ACCIDENTS INVOLVING** Unknown: 0 **BICYCLISTS** Total: 729 Injury: 8 Non-Injury: 2 Fatal: 0 Other: 0

NUMBER OF ACCIDENTS BY DAY

Unknown:	0
Monday:	87
Tuesday:	141
Wednesday:	120
Thursday:	128
Friday:	117
Saturday:	73
Sunday:	63
Total:	729

TIMES OF DAY

0001 - 0100:	6
0101 - 0200:	2
0201 - 0300:	4
0301 - 0400:	2
0401 - 0500:	1
0501 - 0600:	2
0601 - 0700:	4
0701 - 0800:	38
0801 - 0900:	51
0901 - 1000:	45
1001 - 1100:	42
1101 - 1200:	56
1201 - 1300:	54
1301 - 1400:	49
1401 - 1500:	47
1501 – 1600:	66
1601 - 1700:	66
1701 - 1800:	62
1801 - 1900:	44
1901 - 2000:	28
2001 - 2100:	27
2101 - 2200:	17
2201 - 2300:	16
2301 - 2400:	0
Total:	729

$\frac{\text{ACCIDENTS INVOLVING}}{\text{MOTORCYCLES}}$

Injury:	2
Non-Injury:	1
Fatal:	0
Other:	0

ACCIDENTS WITH INJURIES OR \$500 DAMAGE

Number:

685

PRIVATE PROPERTY LOCATIONS

Number:

138

0

WEATHER CONDITIONS

Other:	30
Snow:	7
Rain:	53
Clear:	639
Total:	729

FATAL ACCIDENTS

Number:

USE OF FORCE 2016

	<u>Jan</u>	<u>Feb</u>	Mar	<u>Apr</u>	May	<u>Jun</u>	<u>Jul</u>	Aug	<u>Sep</u>	<u>Oct</u>	Nov	<u>Dec</u>	<u>Total</u>
Total Number of Use of Force Incidents	0	0	0	1	0	1	0	2	2				
Persons against whom force was used	0	0	0	1	0	1	0	2	2				
Involving Officer use of Physical Force	0	0	0	4	0	1	0	5	4				
Involving Officer use of Mechanical Force	0	0	0	0	0	0	0	0	0				
Involving Officer use of Deadly Force	0	0	0	0	0	0	0	0	0				

	-
January	-
February	-
March	-
April	16-13733
May	-
June	16-20783
July	-
August	16-26071 / 16-26246
September	16-29736 / 16-31390
October	
November	
December	